

Learn locally. Communicate globally.

WHERE WILL A SECOND LANGUAGE TAKE YOU?





Acknowledgement of Country





A little background



- NSW Department of Education school
- Year 9 to 12 students from government and nongovernment schools
- We offer languages and ESL only
- Follow the syllabuses from the NSW Education Standards Authority (NESA)
- Single course
- Distance education only

2300+ students 420+ schools

Chinese, French, German, Indonesian, Italian, Japanese, Korean, Latin, Modern Greek, Russian, Portuguese and Spanish

110 courses

What is distance education?



Students:

- remain in their own (home) school
- are enrolled through their school, into a language course delivered by NSW School of Languages
- replace one subject in their home school with an NSL course
- complete their NSL work in their home school, supported by their home school supervisor.

Communication



Official relationship is between NSW School of Languages and the student's home school:

- Home school enrols the student
- We communicate with the home school supervisor, e.g. lesson notifications, assessment information, lateness of work
- Reports go to the home school which are then passed on to parents.

Access to DEMS



- Online record card
- Supervisors can access some information
 - Teacher comments
 - Reports
 - Assessment results

Bonus!



- Increased independent learning skills
- In Year 12 students 2 areas for bonus 'points':
 - 1) For taking a Year 12 language
 - 2) For having studied by distance education (Educational Access Scheme).

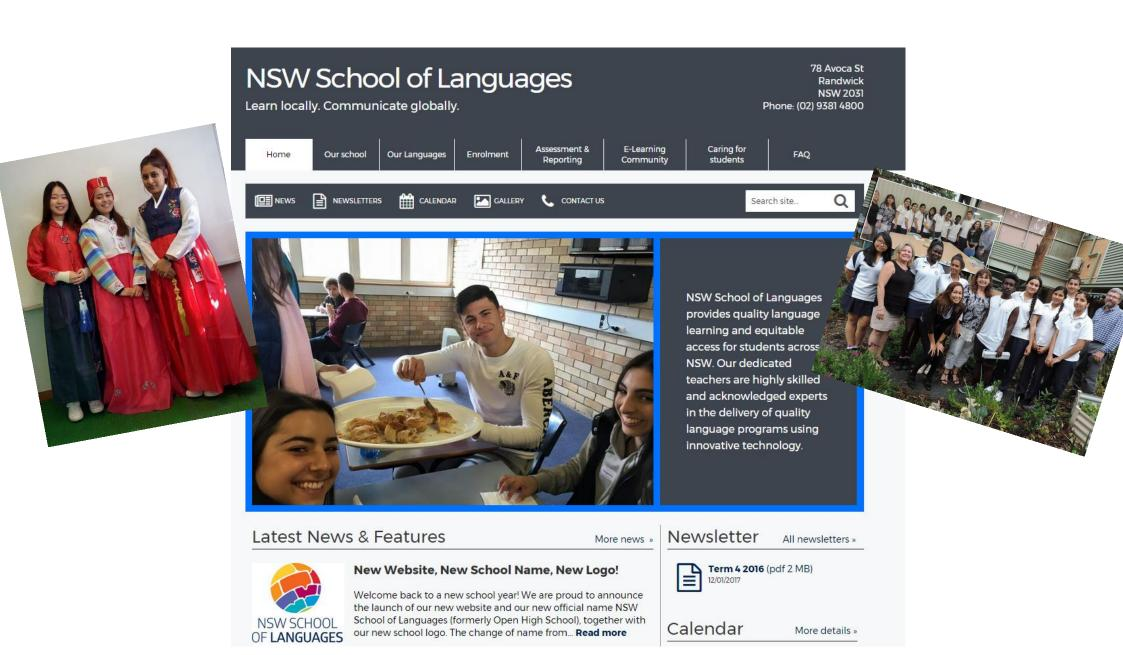
If allocated bonus points the student's selection rank for a particular course will change. The ATAR won't change.

www.uac.edu.au/eas



NSL is moving to Petersham in July 2018!

www.nswschoollang.schools.nsw.edu.au



School Website



- Enrolment Information
- Supervisors Section
- Assessment Information
- Assessment Timetables
- Face-to-face lesson day Calendar

www.nswschoollang.schools.nsw.edu.au

Enrolment



NSW School of Languages

Learn locally. Communicate globally.

78 Avoca St Randwick NSW 2031 Phone: (02) 9381 4800

Home

Our school

Our Languages

Caring for students

Enrolment

Assessment & Reporting

E-Learning Community

FAQ

□ NEWS



NEWSLETTERS







CONTACT US



MAKE A PAYMENT

Search site...



Enrolment

Enrolment Eligibilty


Enrolment Application Forms

General Forms

Course Codes

Course Fees - school use only

Enrolment



Enrolment



Term 2

HSC oral exam scheduling

Term 3

- Year 11 Intention to 2019 HSC
- 2019 New Enrolment open

Term 4

- 2019 HSC courses start
- 2019 New enrolment by mid November

Term 1 2019

Yrs 9-11 courses start

Enrolment



Head Teacher Enrolments

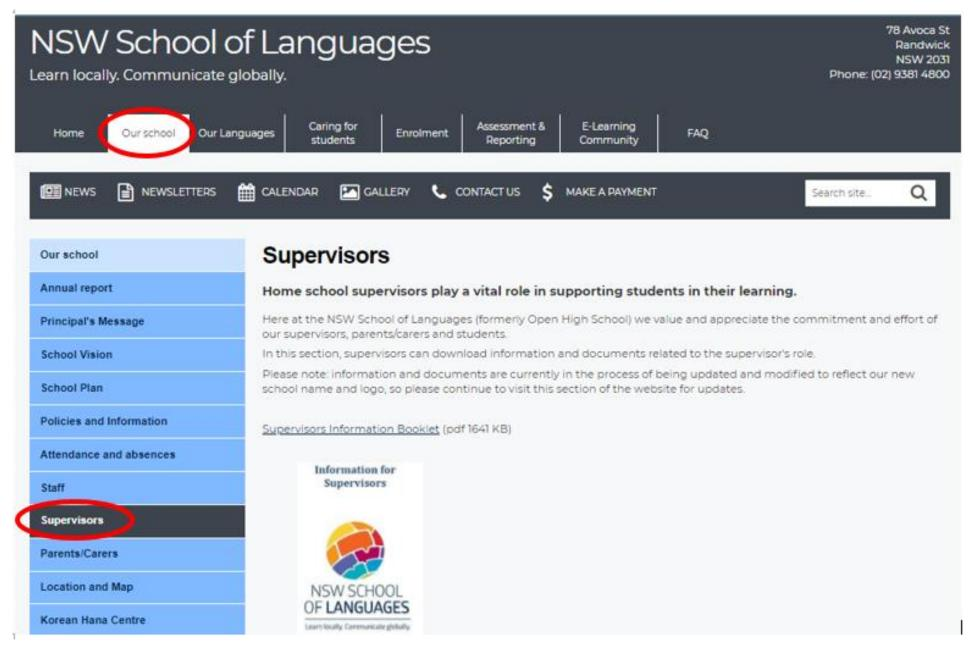
Anna Peers-Hooper anna.peers-hooper@det.nsw.edu.au

Helen Goodwin helen.p.goodwin@det.nsw.edu.au

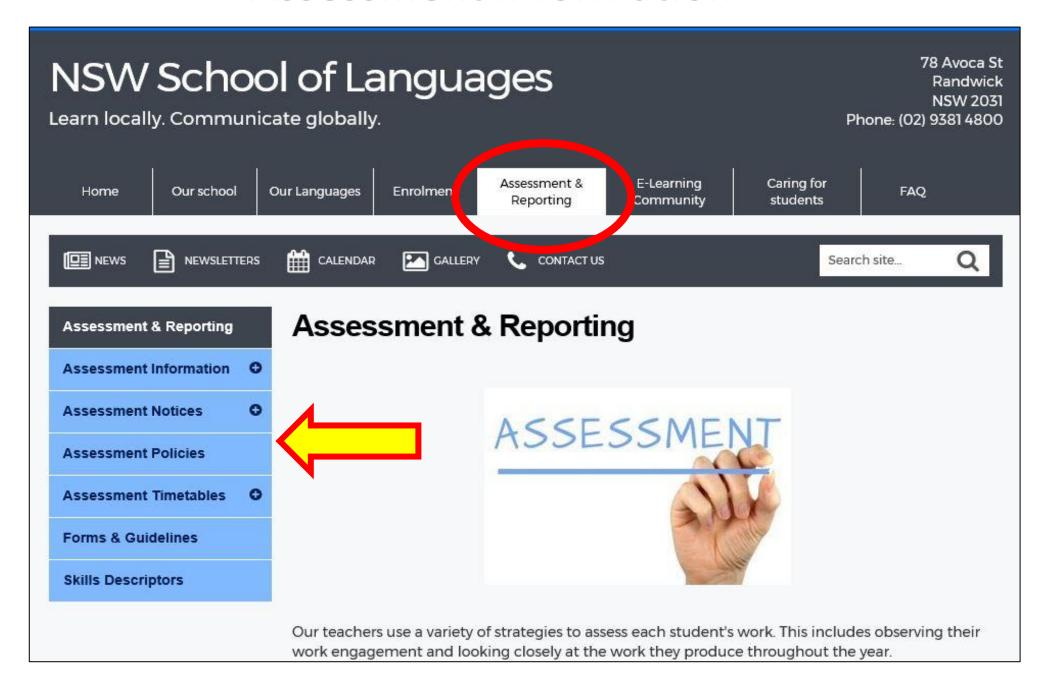
Phone: (02) 9381 4807/4808

email: NSWSchoolLang.school@det.nsw.edu.au

Supervisors Section



Assessment Information



Lesson Day Calendar

Wednesday, 28 March

Lesson Day - Yr 11 Spanish Continuers -

Lesson Day - Yr 9/10 Spanish -100/200h

Thursday, 29 March

Lesson Day - Japanese Extension - Roo

Lesson Day - Yr 11 Indonesian Continue

Tuesday, 3 April

Lesson Day - Yr 11 Indonesian and Litera

Lesson Day - Yr 11 Indonesian In contex

Wednesday, 4 April

Lesson Day - Yr 11 Japanese Beginners

Thursday, 5 April

Lesson Day - Yr 10 French 200hrs - Roo

Lesson Day - Yr 9/10 Modern Greek - Ro







NSW School of Languages

@nswschooloflanguages

Home

About

Photos

Reviews

Videos

Notes

Events

Posts

Community

Create a Page



Learn locally. Communicate globally.

Study a language as one of your own school electives.

WHERE WILL A SECOND LANGUAGE TAKE YOU?








Contact Us

Send Message

See All

Albums



Timeline Photos



Mobile Uploads



Cover photos



Profile pictures

How are students taught via DE?



Blended learning

- Written and audio visual materials –
 Moodle, some paper
- Phone lessons and video links
- Study days and face-to-face lesson days
- Individual study/catch-up days

"I need to be self-motivated."

"I can't get answers to my questions immediately."

"Individual responsibility means more motivation and self awareness. Also, it's great to study a language that is not offered at my school."

"It allows me to work at my own pace and there is less pressure."

What happens online?

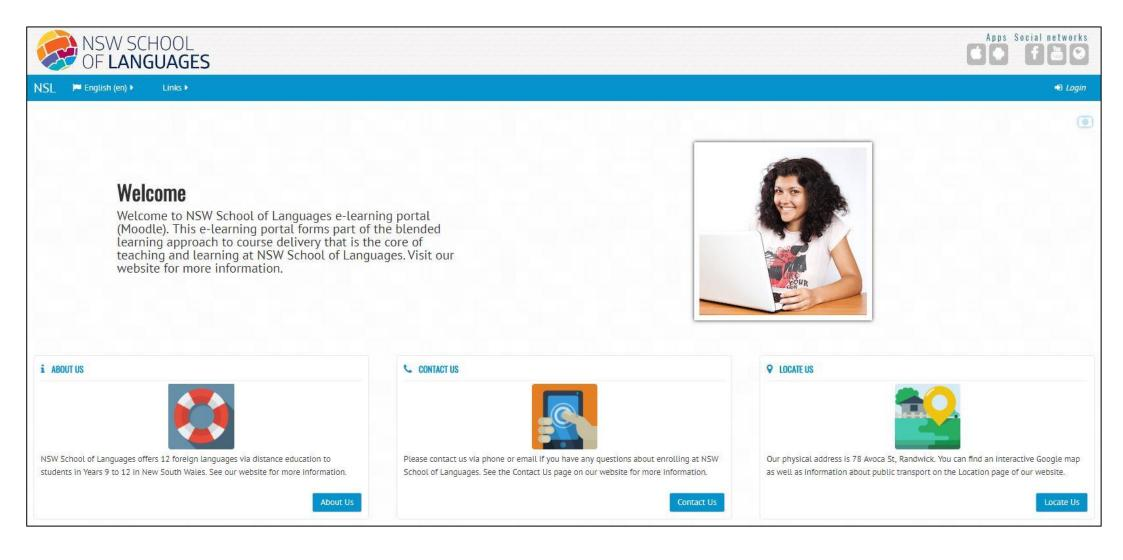




- Course schedule
- Teaching & Learning activities
- Listening activities
- Teacher feedback
- Lesson days
- Assessments and exam notifications

Moodle Learning Management System





Moodle Courses



French Beginners Preliminary Course

Welcome to the French Beginners Preliminary Course





Module 1 Part 3: Salut les copains



Module 1 Part 1: Salut les copains



Module 1 Part 4: Salut les copains



Module 1 Part 2: Salut les copains



Module 1 Review: Salut les copains





Online courses



Unit 1 - Ma vie

Outcomes

By the end of this Unit you will be able to:

- · speak about yourself in some detail
- · write briefly about yourself

You will also be able to use:

- · subject pronouns (Pronoms personnels)
- · the present tense of regular verbs
- the present tense of irregular verbs: avoir, être, faire
- · the negative ne ... pas
- · the interrogative
- · depuis + present tense

You will learn:

- · About the town of Grasse
- · Christophe Wilhem's song Double Je



Au Unit 1 Glossary

Downloads



Unit 1 Coursebook





Unit 1 Student workbook



Audio Unit 1



How to type French accents

Activities and Exercises



U1-Activities 1 and 2: Phrases and comprehension from Ma vie



U1-Activity 3: Subject pronouns



U1-Activities 4,5,6: Regular verbs - er



U1-Activities 7- 9: Irregular verbs - avoir, être, faire



U1-Activities 10 and 11: Regular and irregular verbs



U1-Activity 12: Negative statements



U1-Activity 13: The interrogative



U1-Activity 14: Depuis



U1-Activity 15: Trois jeunes se présentent - Comprehension



U1-Exercise 1: Je parle un peu de moi



U1-Activity 16: Listening



U1-Activity 17: Gautier se présente



A French song for your enjoyment



U1 - Exercises



Speaking - Phone lesson



Unit 1 - Speaking

Online courses



Study the Unit Vocabulary with Fun Flashcards! (Password: 1T9)

Expressions

Greetings 1

Greetings 2

Greetings 3

Unit 1 Part 1 - Learning Plan

| 1.Chatspace Discussion | Introduce yourself to your classmates in the forum. Chatspace Discussion Topic 1.1 | | | |
|---|---|--|--|--|
| 2. Reading online activity | As you have not yet received your textbook, to start working on Unit 1, please download this PDF copy of Unit 1. Complete this online activity. Global Connections 1.1 Go to your Workbook and complete Activities 1-3. Use the CD at the back of your workbook for the audio tracks. Listen to the Racconto - Cartoon Story. Chatspace Discussion Topic 1.2. | | | |
| 3. Writing activity | | | | |
| 4. Listening activity | | | | |
| 5. Reading Online activity | Racconto 1.1 | | | |
| 6. Writing activity | Go to your Workbook and complete Activities 4 and 6 | | | |
| 7. Listening | Download the audio tracks for the Comunichiamo section of the Student Book. Listen to the tracks while you read the language on pp.6-7 of the Student B | | | |
| 8. Online activities | Comunichiamo 1.1 Comunichiamo 1.2 Comunichiamo 1.3 Comunichiamo 1.4 | | | |
| 9.Listening/Writing activities | Go to your Workbook and complete Activities 7-11. You will find Audio Tracks for these activities in the CD at the back of your Workbook. Simply follow the numbering system | | | |
| 10.Speaking | Phone your teacher and be prepared to complete Workbook Activities 12-15 on the phone. | | | |
| 11.Writing | Download and print out this Course Worksheet and follow instructions. Print out your Cover page and staple it to the worksheet. Give the worksheet to your supervisor. | | | |
| Extension Work | Download and print out these 2 worksheets and follow the instructions. Attach to the Cover page with your Course worksheet. | | | |
| Optional (to be discussed with teacher) | Extension Worksheet 1.1 Extension Worksheet 1.2 | | | |

Online Activities





Young people from eight countries are attending the Francophone Youth Forum in Paris. Listen as Sylvie, the reporter, speaks with some of the young participants.



Read and listen U2 Track02



Bonjour tout le monde! le m'appelle Sylvie Dupont et je suis journaliste pour le magazine « Ici et maintenant ». Me voici devant le Grand Palais à Paris, où je fais un reportage sur le Forum des Jeunes. Ce forum, qui est organisé par La Francophonie, réunit des jeunes du monde entier pour discuter de thèmes mondiaux y compris l'environnement et la pauvreté."



Interview :



Je parle avec des participants venant des pays francophones.

Sylvie: Salut! Bienvenue au Forum! Est-ce que je peux te poser quelques questions?

Dominique : Bien sûr.

Sylvie: Tu peux me parler un peu de toi ?

Dominique : Alors, je m'appelle Dominique et j'ai 17 ans. J'habite à Caen en Normandie.

Sylvie: Tu es de quelle nationalité?

Eh bien, j'ai la double nationalité, française et vietnamienne. Mon père est vietnamien et ma mère est française. Je suis Dominique :

née en France.

Sylvie: Quelles langues tu parles ?

Dominique : Je parle parfaitement français et vietnamien. Je parle et je comprends l'anglais aussi.

Sylvie: Tu vas à quel atelier ce matin ?


J'ai choisi 'les techniques de communication' parce que je m'intéresse beaucoup à la technologie et J'étudie l'informatique

à l'école. La technologie évolue avec une rapidité extraordinaire et il faut être au courant des changements.

Sylvie: Merci, Dominique.

Online courses





Online Activities

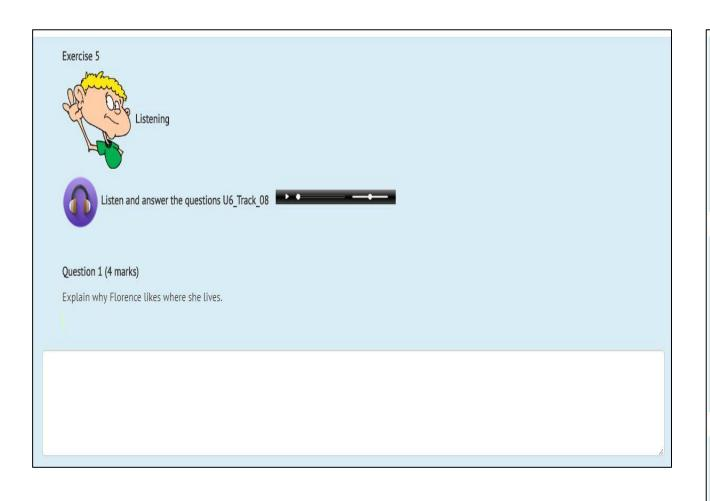


| 1. Paul a mangé | ▼ le gâteau. | 8 |
|--------------------|---------------------------------------|--------------------|
| 2. ▼ le | toutes cons aimer | at la faat |
| 2 Te | Toute çons anner | it te root. |
| 3. Mes copines s | tout invitée | s à la fête. |
| | Tous | |
| 4. Mes copains s | toute v | à l'environnement. |
| 5. Nous avons in | rité v les vo | |
| 6. ▼ la | maison est froide. | |
| | naison est froide. ne invitation à | ▼ ses amies. |
| 7. Claire envoie (| | |

| dia cis ki pang na gris man pina lia nyol |
|---|
| 1. Je |
| 2. Ci |
| 3. Ita |
| 4. Ing |
| 5. Jer |
| 6. Peran |
| 7. Tur |
| 8. Irlan |
| 9. Pili |
| 10. Spa |

Online activities





| 桌子 means |
|----------------------------|
| Select one: |
| a. table |
| b. chair |
| ⊚ c. door |
| O d. drawer |
| |
| chair in Chinese is |
| Select one: |
| ○ a. 柜子 |
| ⊚ b. 椅子 |
| ⊚ c. 桌子 |
| ⊚ d. 抽屉 |
| |
| 柜子 means |
| Select one: |
| in a. chair |
| b. table |
| C. wardrobe |
| O d. drawer |
| |

Online Courses



| Unit 01 | | |
|--|---------|---|
| Reading U1 | | |
| U1-Activities 1 and 2: Phrases and comprehension from Ma | 60.00 % | 13.80 (92.00 |
| vie | | %) |
| ₩ U1-Activity 15: Trois jeunes se présentent - Comprehension | 40.00 % | 8.00 (80.00 |
| | | %) |
| $ar{\mathcal{K}}$ Reading U1 total | 33.33 % | 87.20 (87.20 |
| Simple weighted mean of grades. Include empty grades. | | %) |
| Writing (grammar) U1 | | |
| U1-Activity 3: Subject pronouns | 12.50 % | 9.00 (90.00 |
| | | %) |
| ₩ U1-Activities 4,5,6: Regular verbs - er | 12.50 % | 7.97 (79.66 |
| | | %) |
| ✓ U1-Activities 7- 9: Irregular verbs - avoir, être, faire | 12.50 % | 9.00 (90.00 |
| | | %) |
| U1-Activities 10 and 11: Regular and irregular verbs | 12.50 % | 8.50 (85.00 |
| | | %) |
| U1-Activity 12: Negative statements | 12.50 % | 3.33 (33.33 |
| | | %) |
| U1-Activity 13: The interrogative | 12.50 % | 8.00 (80.00 |
| | | %) |
| ₩ U1-Activity 14: Depuis | 12.50 % | 10.00 |
| | | (100.00 %) |
| U1 - Exercises | 12.50 % | 0.00 (0.00 %) Bravo! A wonderful effort in this assignment, |

Study and face-to-face days



- Usually once per term at NSW School of Languages. Terms 3 and 4 will be at Petersham
- Students expected to attend
- Usually 9.30 to 2.30
- Variety of activities during the day, including assessment or exam preparation, revision of work covered, cultural activities and group activities

Study and face-to-face days











What should students be doing?



Successful students

- Self-motivated
- Self-disciplined
- Pro-active
- Connected
- Use timetabled language lessons for language learning
- Keep up with the course program
- Have important dates in their diary



Attendance and Engagement



Non-engagement



- Letter of Concern
- Warning Letter with recovery program
- Warning Letter 2 with recovery program
- Warning Letter 3 with recovery program
- N Determination

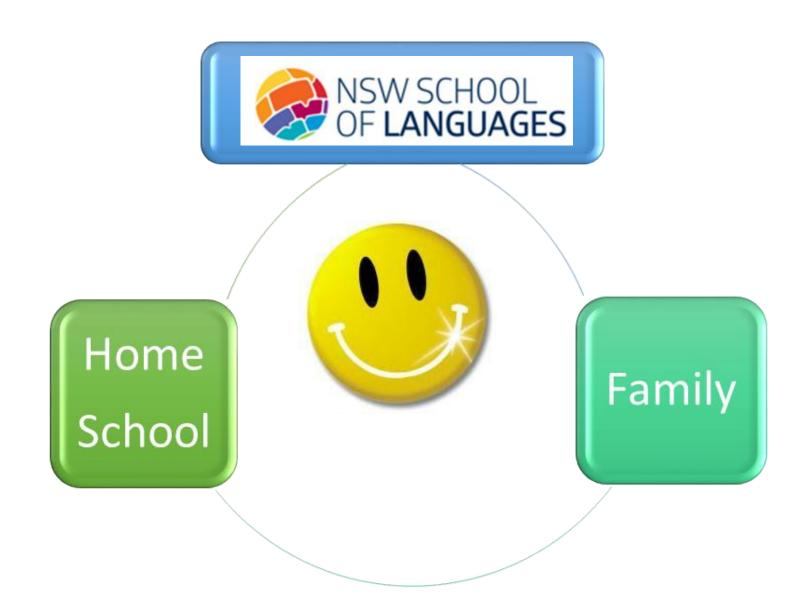
Your Support



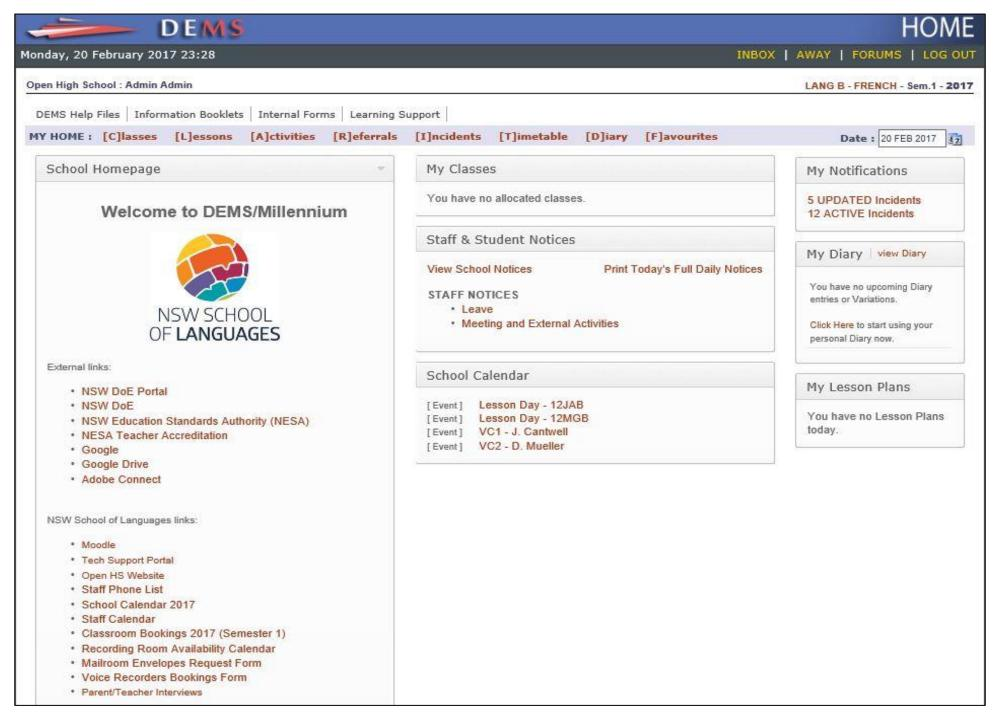
- Provide a quiet study space at school
- School telephone access
- Check the student is keeping up with his/her work
- Contact the student's teacher if you are concerned
- Check NSW School of Languages' website
- Follow us on Facebook

Your support



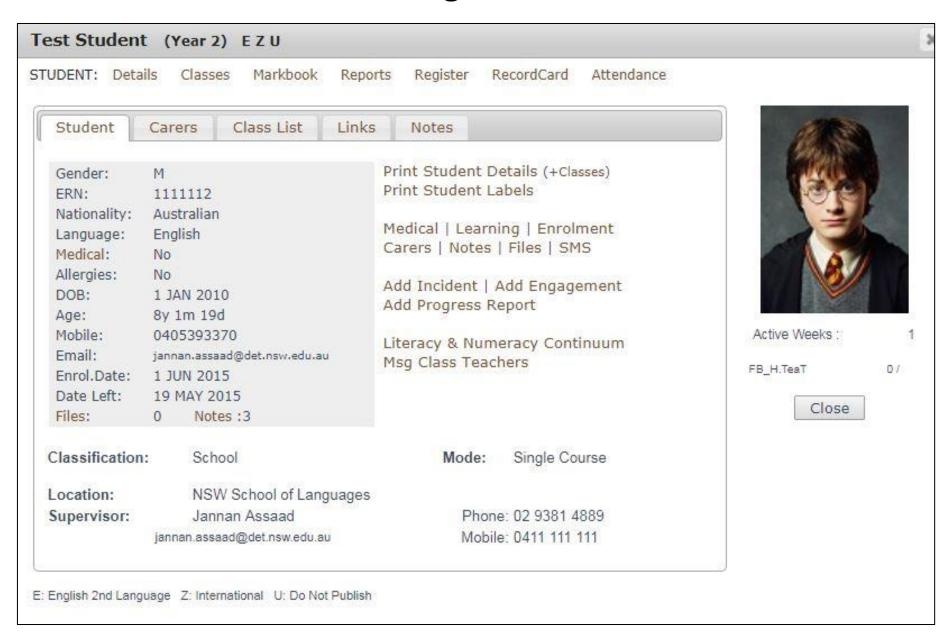


Millennium Database



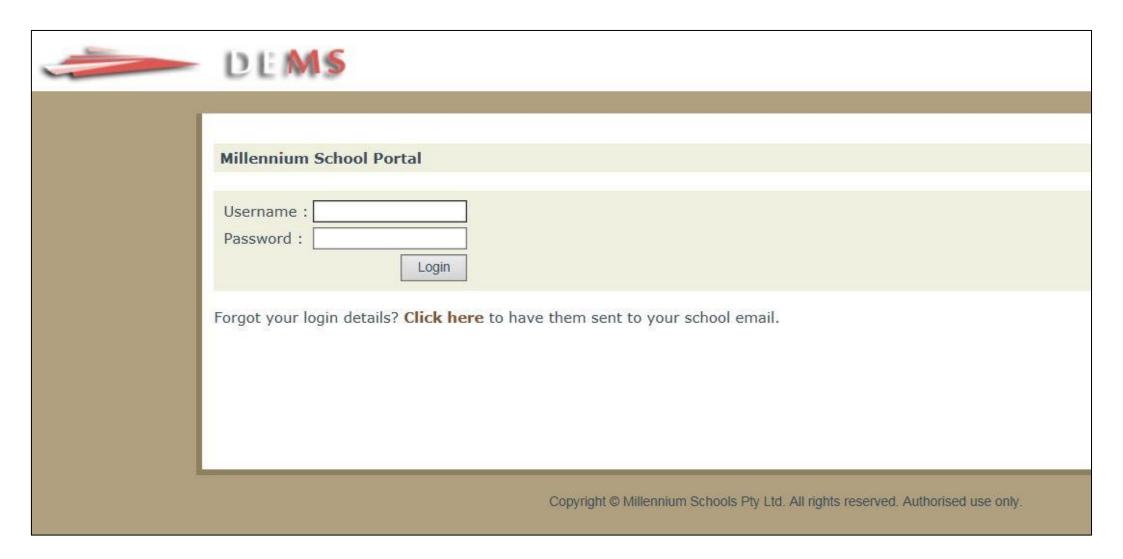
NSW School of Languages

Electronic Record Cards & Register





Supervisor Portal - Instructions on NSL Website



Any questions?





Hilary.Hughes@det.nsw.edu.au